## **REGULAR SESSION - WEDNESDAY, MARCH 3, 2021**

STATE OF KANSAS )
(SS)
(CITY OF KANSAS CITY )

The Board of Public Utilities of Kansas City, Kansas (aka BPU, We, Us, Our) met remotely in Regular Session on Wednesday, March 3, 2021 at 6:00 P.M. The following Board Members were on the teleconference: Robert L. Milan, President; Mary Gonzales. Vice President; Rose Mulvany Henry. Secretary; Jeff Bryant, and Thomas Groneman, and Ryan Eidson.

Also on teleconference: William Johnson, General Manager; Angela Lawson. Deputy Chief Counsel; Steve Green, Executive Director Water Operations; Johnetta Hinson, Executive Director Customer Service; Jeremy Ash, Executive Director Electric Operations; Dong Quach, Executive Director Electric Production; Jerry Ohmes, Executive Director Electric Supply; Jerry Sullivan, Chief Information Officer; David Mehlhaff, Chief Communications Officer, Robert Kamp, IT Project Manager; Dennis Dumovich, Director of Human Resources; Randy Otting, Director Accounting; and Patrice Townsend, Director Utility Services.

A tape of this meeting is on file at the Board of Public Utilities.

Mr. Milan called the Board Meeting to order at 6:01 P.M. He welcomed all that were listening or viewing the meeting. He stated the COVID-19 pandemic had resulted in a State of Emergency disaster declared by the Governor which made it necessary to conduct the meeting using technology instead of in person. Those wishing to offer comments during the Visitors Comments section could click on the raised hand feature at the bottom of the application or window or press Star 9 and be connected by phone. As always, the public could email or call the BPU with any concerns. The Agenda could be found on the BPU website. If they were using Zoom, it would appear on their screen. Mr. Milan introduced himself and the other Board Members along with the General Manager, and Legal Counsel.

Roll call was taken and all Board Members were present via teleconference.

### Item #3 - Approval of Amended Agenda

A motion was made to approve the Amended Agenda by Mr. Bryant, seconded by Mr. Eidson, and unanimously carried.

#### **REGULAR SESSION - WEDNESDAY, MARCH 3, 2021**

| STATE OF KANSAS     | ) |      |
|---------------------|---|------|
|                     |   | ) SS |
| CITY OF KANSAS CITY | ) |      |

## Item #4 - Approval of the Special Session Minutes

A motion was made to approve the Minutes of the Special Session of February 9, 2021 by Mr. Bryant, seconded by Ms. Mulvany Henry, and unanimously carried.

## Item #5 - Approval of Work Session Minutes

A motion was made to approve the Minutes of the Work Session of February 17, 2021 by Mr. Bryant, seconded by Ms. Gonzales, and unanimously carried.

## Item #6 - Approval of Regular Session Minutes

A motion was made to approve the Minutes of the Regular Session of February 17, 2021 by Mr. Bryant, seconded by Ms. Gonzales, and unanimously carried.

## Item #7 – Public Comments

Mr. William Johnson, General Manager, asked Mr. Robert Kamp. IT Project Manager, if there were any visitors wishing to speak.

Mr. Kamp said that no one had their hand raised via teleconference.

### Item #8 - General Manager / Staff Reports

- i. COVID-19 Update: Mr. Johnson, gave an update on company COVID-19 matters. He also updated the Board on the vaccination locations in the area.
  - Mr. Johnson addressed questions and comments from the Board.
- ii. Preliminary January 2021 Financials: Mr. Randy Otting, Director Accounting, presented the preliminary January 2021 Financials with a PowerPoint presentation (see attached).
- iii. National Legislative Update: Mr. David Mehlhaff, Chief Communications Officer, gave an update to the Board on what was happening on the National Legislative level. Some items of note:

## **REGULAR SESSION – WEDNESDAY, MARCH 3, 2021**

STATE OF KANSAS )
) SS
CITY OF KANSAS CITY )

- Senator Moran was on the Appropriations Committee as well as the Commerce, Science, and Transportation Committee. Senator Marshall was on the Energy and Natural Resources Committee. Representative Davids had been named as the Vice-Chair of the Transportation and Infrastructure Committee.
- Ms. Sue Kelley, the former CEO/President of American Public Power Association (APPA), was now serving on board of directors of the North-American Electrical Reliability Corporation (NERC).
- Lobbying efforts had continued. Correspondence had been sent to our Kansas Congressional delegation regarding CARES funding, utility disconnects, and other COVID related issues. Water infrastructure issues were also a topic addressed.
- Contact had been made with APPA as well as the National Energy Assistance
  Directors Association regarding the Consolidated Appropriations Act, about the
  possibility of additional stimulus money for rent relief and utility assistance.
  Those funds were to be distributed at the state level through the Kansas
  Housing Resources Association. They were in the process of finalizing the
  program and had hoped to launch it mid-March.
- The Low Income Energy Assistance Program was looking at possibly funding an additional 4.5 billion dollars through September 2022. That was currently under review in the House of Representatives.
- The APPA Legislative Rally was held virtually. The current administration
  would be making climate change a priority. They would be pushing for net
  zero emissions from the power sector by 2035 and the rest of the economy by
  2050. Jennifer Granholm was sworn in as the Secretary of Energy.
- BPU and APPA priorities would be COVID-19, climate change, restoration of advance refunding bonds, clean energy, and pole attachments.

Mr. Mehlhaff answered questions from the Board.

## **REGULAR SESSION – WEDNESDAY, MARCH 3, 2021**

STATE OF KANSAS )
(SS)
(CITY OF KANSAS CITY)

iv. Pension Board of Trustees Appointment – Due to a vacancy on the BPU Pension Board, Mr. Johnson made a recommendation to the Board to appoint Mr. Steve Green, Executive Director Water Operations, to the pension board.

A motion was made to appoint Mr. Steve Green, as a trustee on the BPU Pension Board by Mr. Groneman, seconded by Mr. Bryant, and unanimously carried.

v. Miscellaneous Comments: Mr. Johnson informed the Board that both APPA and AWWA would be holding their 2021 national conferences both in person and virtually. APPA would be in Orlando, FL, and AWWA would be held in San Diego, CA. Information would be sent to the Board.

### Item #7 - Board Comments

Mr. Eidson congratulated Mr. Green on his appointment to the pension board. He also thanked Mr. Johnson for the extension of the moratorium on disconnects. He also asked if ST1 was back up and running.

Mr. Quach reported that Nearman Steam 1 (ST1) unit had been down but would be running the following day.

Mr. Groneman had no comment.

Mr. Bryant echoed congratulations to Mr. Green.

Ms. Gonzales echoed congratulations to Mr. Green and the thanks for the extension of the moratorium.

Ms. Mulvany Henry had no comment.

Mr. Milan also congratulated Mr. Green. He also wanted to make sure that the Board had received their committee appointments. If anyone had any questions, they could contact him. He also thanked all for the evening's presentations.

## **REGULAR SESSION - WEDNESDAY, MARCH 3, 2021**

| STATE OF KANSAS     | ) |   |    |  |
|---------------------|---|---|----|--|
| CITY OF MANCAC CITY |   | ) | SS |  |
| CITY OF KANSAS CITY | ) |   |    |  |

## Item #9 - Adjourn

A motion was made to adjourn the meeting at 7:03 P.M. by Ms. Gonzales, seconded by Ms. Mulvany, and carried unanimously.

ATTEST:

Cocusigned by:

Kose Mulvany Henry

Secretary

Secretary

Lobert Milande

President



# January 2021 Preliminary Financial Results

March 3, 2020



# 2021 Billed kWh (YTD Jan – Jan)

|             | (CY) 2021   | (PY) 2020   |       |
|-------------|-------------|-------------|-------|
| Electric    | YTD         | YTD         |       |
| Residential | 51,229,575  | 47,377,178  |       |
| Commercial  | 73,323,066  | 74,924,380  |       |
| Industrial  | 40,915,623  | 46,353,175  |       |
|             | 165,468,264 | 168,654,733 | -1.9% |

Overall lower usage in January compared to last year

- Average temps colder in 2020 (2020 = 32.3° degrees vs. 2021 34.1°)
- Industrial shut-downs, idle plants.

Residential higher - 8%

Commercial – lower 2%

Industrial – lower 12%



## 2021 Billed CCFs (YTD Jan - Jan)

|             | (CY) 2021 | (PY) 2020 |       |
|-------------|-----------|-----------|-------|
| Water       | YTD       | YTD       |       |
| Residential | 275,595   | 268,209   |       |
| Commercial  | 175,495   | 187,026   |       |
| Industrial  | 146,000   | 159,789   |       |
|             | 597,090   | 615,024   | -2.9% |

Residential – Up 3% Commercial – Down 6%

Industrial - Down 9%



## Revenues - 2021 YTD

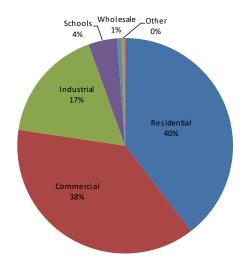
Electric Water Combined

|     | (CY) 2021 |    | (PY) 2020 |       | Budget 202 |        | ((  | Y) 2021 |       |  |
|-----|-----------|----|-----------|-------|------------|--------|-----|---------|-------|--|
| YTD |           |    | YTD       |       | YTD YTD    |        | YTD |         | YTD   |  |
| \$  | 21.975    | \$ | 23.894    |       | \$         | 21.441 | \$  | 21.975  |       |  |
|     | 3.590     |    | 4.213     |       |            | 4.225  |     | 3.590   |       |  |
| \$  | 25.565    | \$ | 28.107    | -9.0% | \$         | 25.666 | \$  | 25.565  | -0.4% |  |

<sup>\*\*</sup>Dollars in millions

Variance - YTD comparing Budget to Actual for 2021

| Electric:   |           | Water:      |           |
|-------------|-----------|-------------|-----------|
| Residential | (\$ 323K) | Residential | (\$ 116K) |
| Commercial  | (\$ 283K) | Commercial  | (\$ 182K) |
| Industrial  | (\$ 301K) | Industrial  | (\$ 94K)  |
| Schools     | +\$ 44K   | Schools     | (\$ 9K)   |





# Operating Expenses – 2021 YTD (Total)

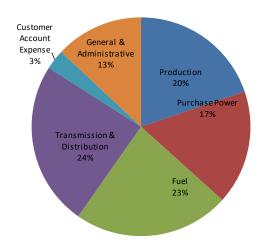
Electric Water Combined

| (CY) 2021    | (PY) 2020    |        | Buc | lget 2021 | (0 | CY) 2021 |        |
|--------------|--------------|--------|-----|-----------|----|----------|--------|
| YTD          | YTD          |        |     | YTD       |    | YTD      |        |
| \$<br>13.980 | \$<br>15.856 |        | \$  | 17.155    | \$ | 13.980   |        |
| 2.676        | 3.272        |        |     | 3.258     |    | 2.676    |        |
| \$<br>16.656 | \$<br>19.128 | -12.9% | \$  | 20.413    | \$ | 16.656   | -18.4% |

<sup>\*\*</sup>Dollars in millions (Includes Depreciation)

## Actual Operating Expenses Compared to 2021 Budget

- Electric 19% below budget
   Production, Purchase Power, T&D, G&A
- Water 17% below budget Production, T&D, G&A





# Operating Expenses – 2021 YTD less Depreciation

Electric Water Combined

| (CY) 2021    | (PY) 2020    |        | Buc | lget 2021 | (( | CY) 2021 |        |
|--------------|--------------|--------|-----|-----------|----|----------|--------|
| YTD          | YTD          |        |     | YTD       |    | YTD      |        |
| \$<br>11.435 | \$<br>13.574 |        | \$  | 14.510    | \$ | 11.435   |        |
| 1.981        | 2.630        |        |     | 2.597     |    | 1.981    |        |
| \$<br>13.416 | \$<br>16.204 | -17.2% | \$  | 17.107    | \$ | 13.416   | -21.6% |

Variance - YTD comparing Budget to Actual 2021

<sup>\*\*</sup>Dollars in millions



# Change in Net Position – January 2021

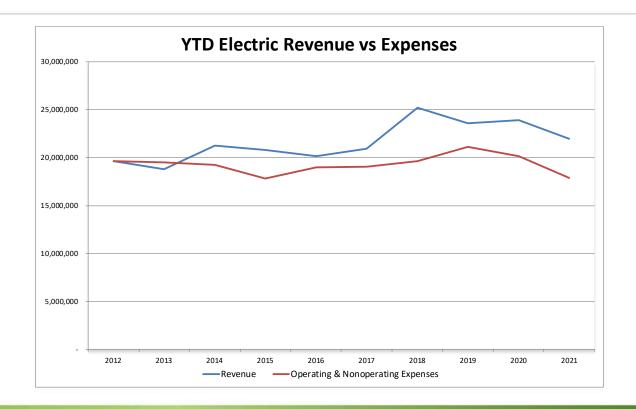
Electric Water Combined

| (CY) 2021   |         | (PY) 2020 |       | Budget 2021 |       | (C | Y) 2021 |
|-------------|---------|-----------|-------|-------------|-------|----|---------|
| January     | January |           |       | January     |       | Já | anuary  |
| \$<br>4.112 | \$      | 3.733     |       | \$          | 0.427 | \$ | 4.112   |
| (0.025)     |         | (0.043)   |       |             | 0.338 |    | (0.025) |
| \$<br>4.087 | \$      | 3.690     | 10.8% | \$          | 0.765 | \$ | 4.087   |

<sup>\*\*</sup>Dollars in millions

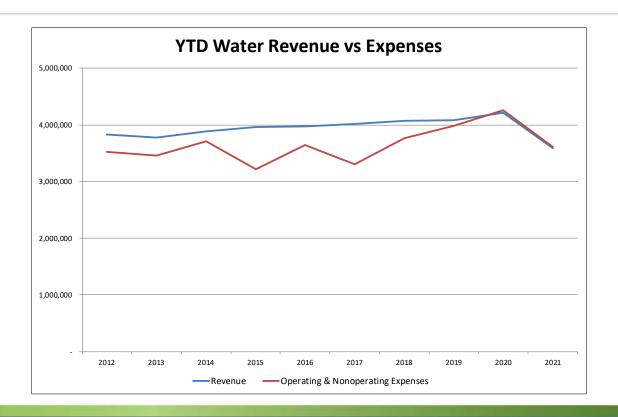


# Financial Results – 10 Year Trend





# Financial Results – 10 Year Trend





## **Cash Position**

Combined (E&W)

Days Cash-on-Hand

| (CY) 2021   | (PY) 2020 |       |    | 2020     |
|-------------|-----------|-------|----|----------|
| January     | January   |       |    | December |
| \$<br>41.75 | \$        | 50.64 | \$ | 45.43    |
| 75          |           | 83    |    | 81       |

1 Day = Approximately \$550K-\$600K

\*\*Dollars in millions



## **Balance Sheet: Notables**

Fuel Inventory Bond Dollars 2016C (Elec T&D) Bond Dollars 2020A (Elec)

| (CY) 2021    | (PY) 2020    |
|--------------|--------------|
| January      | January      |
| \$<br>5.324  | \$<br>4.223  |
| \$<br>1.543  | \$<br>10.981 |
| \$<br>10.000 | \$<br>_      |

<sup>\*\*</sup>Dollars in millions



# **Capital Spending**

|                   | (CY) 2021 |      | (PY) 2020  |
|-------------------|-----------|------|------------|
|                   |           | YTD  | YTD        |
| Electric          | \$        | 0.19 | \$<br>0.88 |
| Water             |           | 0.19 | 0.46       |
| Common            |           | 0.18 | 0.11       |
| Total YTD Capital | \$        | 0.55 | \$<br>1.46 |

| 2021 Budget |       |           |     |
|-------------|-------|-----------|-----|
| \$          | 38.94 |           |     |
|             | 12.34 |           |     |
|             | 5.91  |           |     |
| \$          | 57.20 | Remaining | 99% |

<sup>\*\*</sup>Dollars in millions



# **Debt Coverage**

## Debt Coverage with PILOT

Electric Water Combined

| (CY) 2021 | (PY) 2020 |
|-----------|-----------|
| January   | January   |
| 1.99      | 2.03      |
| 2.21      | 1.70      |
| 2.23      | 2.00      |

## Debt Coverage w/o PILOT

Electric Water Combined

| (CY) 2021 | (PY) 2020 |  |  |
|-----------|-----------|--|--|
| January   | January   |  |  |
| 1.38      | 1.43      |  |  |
| 1.76      | 1.27      |  |  |
| 1.60      | 1.42      |  |  |

Financial Guideline Target 1.6 to 2.1 times with PILOT